

PRACTICAL BY DESIGN

KONE CombiSpace™

YOUR BUILDING. YOUR CHOICE.

Installing a new lift system in your building is an effective way of raising its value – and your quality of everyday life. A full renovation with KONE CombiSpace[™] gives your building a fresh start – based on industry-leading, proven technology offering a quiet, comfortable and straightforward solution.

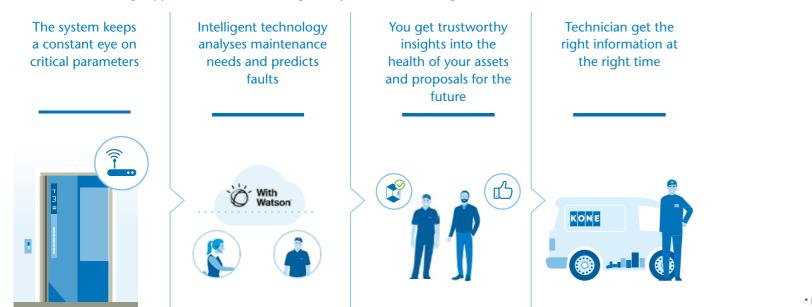
Designed for fast and seamless installation to existing residential and small commercial buildings, such as hotels, the new KONE CombiSpace[™] delivers the perfect combination to meet your building's needs.

BIGGER – AND SAFER

Compared with existing alternatives, the new KONE CombiSpace[™] offers a more spacious and practical solution. And its automatic doors comply with recently updated standards that offer significantly improved safety.

KONE 24/7 CONNECTED SERVICES

KONE 24/7 Connected Services* is a round-the-clock diagnostics service that gathers data on your equipment's condition. We analyse this data and use it to make intelligent and proactive decisions on how to solve any potential problems - even before they occur. Plus if something happens, we know about it right away to decide on the right action.




SIMPLER HOMECOMINGS WITH KONE RESIDENTIAL FLOW

KONE Residential Flow* brings new levels of convenience for homeowners, tenants and property managers by connecting intercom systems, building doors, lifts and information channels via an easy-to-use smartphone application.



Easy Access

Travel all the way to your home door without touching a single button



Greet and grant access to visitors, wherever you are.

* KONE 24/7 Connected Services and KONE Residential Flow upgrades can only be supported on lifts that have upgraded their electrification and signalisation.



VIP Visitors



Instant Information

Never miss an important announcement on you smartphone and InfoScreens.

WHY CHOOSE THE KONE COMBISPACE™?

Using both the latest and histrocially well-proven technologies, the new KONE CombiSpace[™] delivers a winning combination based on easy installation and world-class engineering. It's the perfect, cost-efficient solution when it's time to renovate, especially in residential and small commercial buildings that already have a machine room. In fact, it's the perfect choice when there's no need to use your existing or old machine room for something else.

The KONE CombiSpace[™] package offers designated interior options to perfectly match the look and needs of your specific building style. With a range of possibilities created by our inhouse award-winning team of KONE designers, you can also design your own lift car by mixing and matching from a wide choice of wall and floor materials and colours.

Silent operation, easier maintenance and awardwinning design options complete the proven, practical combination.



KEY BENEFITS

PROVEN TECHNOLOGY

Combines state of the art KONE technologies to deliver a robust solution.

COMPACT

Engineered to fit smaller shafts easily. Your existing machine room on top of the shaft is utilised – so no cabinets on landings near apartment doors.

QUIET AND COMFORTABLE

Designed to operate silently and have good ride comfort. Next-generation KONE EcoDisc hoisting machines have silent brakes located in the above-the-shaft machine room.

A RANGE OF DESIGN OPTIONS

Choose from a variety of interior options by our awardwinning KONE design team.

Single entrance car only (no walk through option).

Center-opening doors (no side-opening option).

(i) DID YOU KNOW?

Lift standards exist for a good reason – for the safety of end-users and people working with lifts. Two new European standards, EN81-20 and EN81-50, are now mandatory for all lifts entering service from August 2017. These updated standards set new, more rigorous standards for lift safety.

The KONE CombiSpace[™] is code-compliant from the day one. This equates to a reduced risk of incidents and better value for your investment. You can feel at ease – knowing your lift is in line with the latest codes and standards.

MODERN, MATCHING DESIGNS

Your lift's appearance has a direct impact on the impression users and visitors have of your building and it highlights your investment in a new lift. Our co-ordinated themes created by our award winning in-house design team – will complement residential buildings of every era and style. Pick your favourite, or mix and match materials, lighting, and accessories for a design that's just right for your building.

Modern Simplicity

These cars combine laminate with durable floor materials, modern, welcoming lighting, and user-friendly signalisation for a design that adds a fresh touch to your building.

Classic Chic

Classic Chic designs combine stainless steel or laminate wall materials with rubber floors to create a classic yet modern interior that perfectly complements stylish residential buildings.

Industrial Chic

A chic, functional car that blends clean stainless steel with stylish lighting to create the perfect match for sleek, modern residential buildings.

> GOOD DESIGN



Our latest KONE car interiors and signalisation have won both red dot and GOOD DESIGN awards.



MODERN SIMPLICITY 10001, CEILING: RL20, Snowberry White (L209) | WALL B and D: Snowberry White (L209) | WALL C: L207 Lime Green (L207) | FLOOR: Smokey Gray (RC20) | HANDRAIL: HR64 Brushed stainless steel



CLASSIC CHIC 10003, CEILING: RL20, Snowberry White (L209) | WALL B, C and D: Ebony Oak (L205) | FLOOR:Shell Gray (RC22) | HANDRAIL: HR61 Brushed stainless steel



MODERN SIMPLICITY 10002, CEILING: CL94, Cloud White (P50) | WALL B & D: Snowberry White (L209) | WALL C: Cherry Oak (L204) | FLOOR: Shell Gray (RC22) | HANDRAIL: HR64 Brushed stainless steel



CLASSIC CHIC 10007, CEILING: CL88, Cloud White (P50) | WALL B,C,D: Hazel Oak (L202) | FLOOR: Chalk White (SF30) | SKIRTING: Asturias Satin (F) | HANDRAIL: HR61 Brushed stainless steel



CLASSIC CHIC 10008, CEILING: CL88, Cloud White (P50) | WALL B,C,D: Shangri-La Gold (SS1) | FLOOR: Diorite Black (SF32) | HANDRAIL: HR64 Golden brushed stainless steel



INDUSTRIAL CHIC 10005, CEILING: RL20, Snowberry White (L209) | WALL B,C,D: Flemish Linen (TS1) | FLOOR: Coral Red (RC23) | HANDRAIL: (HR64) Brushed stainless steel

MIX AND MATCH

WALL MATERIALS



Stainless steel



CEILINGS



CL88* Light source: LED Finishes: F Asturias Satin **P50 Cloud White**



RL20 Light source: LED Finishes: L209 Snowberry White



RL16* Light source: LED Finishes: L209 Snowberry White



Light source: Fluorescent tubes Finishes: F Asturias Satin **P50 Cloud White**



CL80* Light source: LED Finishes: P50 Cloud White **F** Asturias Satin

*Please note, that the amount and positioning of LED lights is subject to the car dimensions.

FLOOR MATERIALS







RC6

SF30





RC21

Denver Gray

SF32

Diorite Black





VF25 Flakey Gray

DOOR AND FRONT WALL MATERIALS



KONE ReNova[™] slim car and landing doors. 4-panels, centre opening. KONE ReNova[™] flat folding car door with an interface for existing swing landing door.

KONE KES201 car and landing doors, two panels, side opening.

HANDRAILS





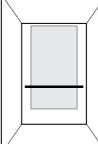
HR64 Finish: F Asturias Satin EN81-70 compliant

MIRROR

Finish: SS1 Shangri-La Gold EN81-70 compliant

SKIRTING





Partial width, medium height Fixed dimensions EN81-70 compliant

TD1 A4 size Frame finishes: Satin, Mirror











Chalk White









Shangri-La Gold



SS4 Aqua Weave



Transparent glass

- Not available for ReNova™ flat folding door
- ** Not available for elevator front wall
- ***Not available for KES201 landing door



IN-CAR TENANT DIRECTORY





Finishings available: Brushed stainless steel and all solid colour options



KSS 280 The control panel in the car can also have Braille numbering.

WE'RE WITH YOU **EVERY STEP OF** THE WAY

We can conduct a free-of-charge, no-obligation assessment to determine the best solution for your building and also explain the different costs involved. We also have financing options available, and will inform you of any subsidies that may be available.

We use modern, state-of-the art tools that enable you to create customised CAD drawings and 3D Building Information Models for preliminary planning. The KONE Car Designer allows you to create your own virtual lift interior design online or together with a KONE sales representative.

Hassle-free, on time, and on budget

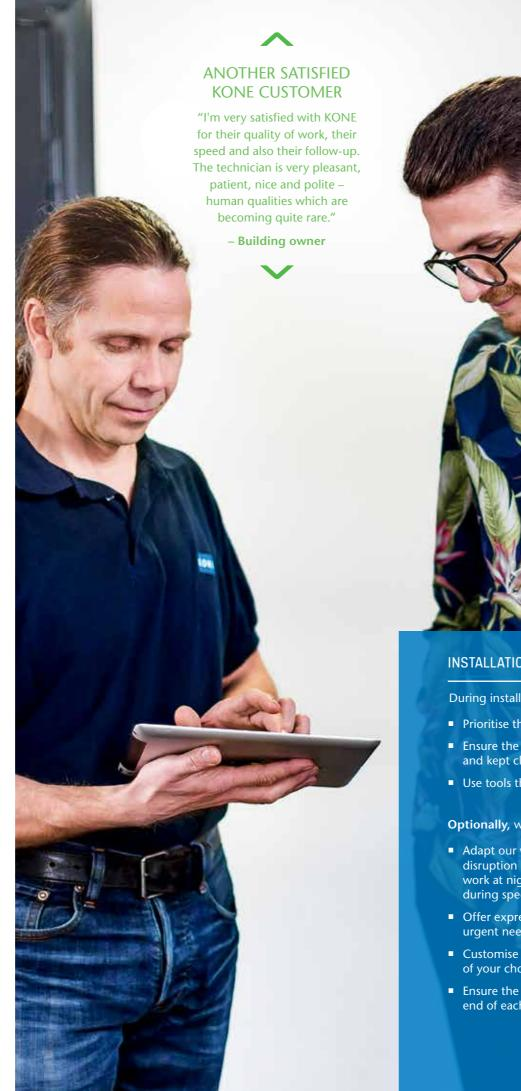
With our hassle-free full-replacement process everything will be completed on time and on budget, with no surprises and no unexpected costs.

Installation is carried out so that it causes as little disruption as possible to life in your building and residents can continue to live at home while the work is going on.

After installation, we can keep your lift running smoothly for its entire lifespan with our comprehensive 24/7 Connected Services predictive maintenance programme.

KEEPING EVERYONE INFORMED DURING MODERNISATION PROJECTS:

- Improved on-site communication before and during installation work
- Residents and facility manager are kept up to date about schedule, contact details, safety, and the type of work being carried out
- Better information availability allows residents to plan ahead and also means fewer repetitive enquiries about project status
- All on-site KONE staff are clearly identified by their KONE branded uniforms and personal safety equipment









INSTALLATION SERVICES

During installation we will always:

- Prioritise the safety of building users
- Ensure the site is properly protected and kept clean
- Use tools that minimise noise

Optionally, we can also:

- Adapt our working hours to minimise disruption (e.g. by performing the work at night in an office building, or during specified hours in a hotel)
- Offer express delivery in the case of urgent need
- Customise safety screens with a design of your choice
- Ensure the lift is available for use at the end of each working day

The precise duration of each project phase is subject to the specifics of the individual project. KONE has industry-leading expertise in delivering Full Replacement projects on schedule and budget. Safety is our paramount concern throughout the period of replacement works in your building. While each customer situation is unique, we know how to plan the process in a way that creates minimum disturbance for your building's residents. We have the competence and experience to plan and install your lift properly, even in the most challenging places. KONE CombiSpace[™] uses parts and technologies that are already successfully used in our other lift products - based on the latest lift technology.

FOUR STEPS TO YOUR **NEW LIFT**



maintenance



KONE provides innovative and eco-efficient solutions for lifts, escalators, automatic building doors and the systems that integrate them with today's intelligent buildings.

We support our customers every step of the way; from design manufacturing and installation to maintenance and modernisation. KONE is a global leader in helping our customers manage the smooth flow of people and goods throughout their buildings.

Our commitment to customers is present in all KONE solutions. This makes us a reliable partner throughout the lifecycle of the building. We challenge the conventional wisdom of the industry. We are fast, flexible, and we have a well-deserved reputation as a technology leader, with such innovations as KONE MonoSpace[®] and KONE UltraRope[™].

KONE employs close to 55,000 dedicated experts to serve you globally and locally.

KONE PLC

Head office

KONE PIc Global House, Station Place, Fox Lane North Chertsey, Surrey, KTI6 9HW

Tel. +44 (0) 3451 999 999

www.kone.co.uk

KONE IRELAND

Head office

KONE Ireland Limited G7 Calmount Business Park Calmount Avenue Ballymount Dublin D12 NP64

Dublin office: +353 (0) 1429 6200 Belfast office: +44 (0) 2890 735900

www.kone.ie

This publication is for general informational purposes only and we reserve the right at any time to alter the product design and specifications. No statement this publication contains shall be construed as a warranty or condition, express or implied, as to any product, its fitness for any particular purpose, merchantability, quality or representation of the terms of any purchase agreement. Minor differences between printed and actual colours may exist. KONE MonoSpace®, KONE EcoDisc®, KONE Care® and People Flow® are registered trademarks of KONE Corporation. Copyright © 2018 KONE Corporation.